HAPPLICATION GUIDE HENDRICKSON AIR DISC BRAKES

LIT NO: L1225 DATE: June 2019

REVISION: H




TABLE OF CONTENTS

Introduction	2
Purpose	2
Important Notice	2
Questions	2
Changes to Guidelines	2
Air Disc Brake Option	3
Brake Ratings	3
Air Disc Brake Ordering Guide / Application Release Form	3
Suspension and Axle Availability	4
Suspension and Axle Specification Requirements	. 5
Additional Component Requirements	. 5

Height Control Valve Requirements 6
TRLAXLE® Non-Integrated Axle Brake Caliper Position 7
Wheel and Valve Stem7
Trailer Brake Air Line Routing7
Air Disc Brake Wheel-End System Options 8
Hendrickson ADB Options Matrix
Air Disc Brake Warranty9
Air Disc Brake Package Weights Compared to Drum Brakes
Air Disc Brake vs. Drum Brake Weight Comparison 10
Closing 10



INTRODUCTION

Hendrickson presents this publication to aid in understanding Hendrickson's Air Disc Brake (ADB) product offering and application requirements. Hendrickson offers ADB packages for several wheelend systems to meet virtually any application or technology requirement.

PURPOSE

The purpose of this document is to provide original equipment manufacturers (OEMs) of medium and heavy-duty vehicles with application guidelines for Hendrickson Air Disc Brakes.

The descriptions and specifications contained in this publication are current at the time of printing.

Hendrickson reserves the right to discontinue or modify its models and / or procedures and to change specifications at any time without notice.

Any references to brand names in this publication are made as an example of the types of tools and materials recommended for use and should not be considered an endorsement. Equivalents may be used.

IMPORTANT NOTICE

Hazard signal words (such as Warning or Caution) appear in various locations throughout this publication. Information accented by one of these signal words must be observed at all times.

Additional notes are utilized to emphasize areas of procedural importance and provide suggestions for ease of repair. The following definitions indicate the use of these signal words as they appear throughout the publication.

- A WARNING: INDICATES HAZARDS OR UNSAFE PRACTICES WHICH COULD RESULT IN SEVERE PERSONAL INJURY OR DEATH.
- ▲ CAUTION: Indicates hazards or unsafe practices which could result in damage to equipment or minor personal injury.
- **NOTE:** Additional service information not covered in the service procedures.

QUESTIONS

For answers to questions concerning these guidelines, for information not covered in these guidelines or to request a Hendrickson Trailer Ordering Guide, contact:

Hendrickson Trailer Commercial Vehicle Systems 2070 Industrial Place SE Canton, OH 44707-2641 Telephone: 866-743-3247 (866-RIDE-AIR) Website: www.hendrickson-intl.com

CHANGES TO GUIDELINES

These guidelines are subject to change at any time without prior notice at the discretion of Hendrickson. To get the most up-to-date version of these guidelines visit www.hendrickson-intl.com.

AIR DISC BRAKE OPTION

Hendrickson offers the following ADB systems for 17.5"*, 19.5", 22.5" and 24.5" wheels:

1. Hendrickson MAXX22T[™]

This system uses a 415mm diameter rotor that is compatible with 22.5" or 24.5" wheels.

2. WABCO PAN22-1

This system uses a 430mm diameter rotor that is compatible with 22.5" or 24.5" wheels and will fit dual or wide base tires.

3. Knorr/Bendix ADB22X-LT

This system uses a 430mm diameter rotor that is compatible with 22.5" or 24.5" wheels and will fit dual or wide base tires. Knorr/Bendix ADB22X is not approved for dolly applications.

4. WABCO PAN19

This system uses a 375mm diameter rotor that is compatible with 19.5" wheels and will fit dual or wide base tires.

5. Haldex ModulT (DBT22LT)

This system uses a 430mm diameter rotor that is compatible with 22.5" or 24.5" wheels and will fit dual or wide base tires.

6. Haldex ModulX (DB22)

This system uses a 430mm diameter rotor that is compatible with 22.5" or 24.5" wheels and will fit dual or wide base tires.

*Reference WABCO PAN17 Application Guide, L1272, for 17.5" wheels.

BRAKE RATINGS

Hendrickson MAXX22T, WABCO PAN22-1, Knorr / Bendix ADB22X-LT, Haldex ModulT (DBT22LT), Haldex ModulX (DB22), WABCO PAN17 and WABCO PAN19 each use a specific brake pad lining and brake chamber tuned for each respective ADB package to achieve the desired brake rating.

For a complete list of all ADB brake rating certifications for FMVSS-121 (USA), CMVSS-121 (Canada) and ECE R13 (Europe), please reference Hendrickson literature number *L809 – Consolidated Certificate of Compliance for Air Actuated Brakes*. This document is available on Hendrickson's website at www.hendrickson-intl.com.

AIR DISC BRAKE ORDERING GUIDE / APPLICATION RELEASE FORM

To order ADB packages from Hendrickson, customers are required to complete and submit an ordering guide. In some cases, an application approval is also required using one of the ADB approval methods (listed below):

- A. Pre-Approval (per disc brake manufacturer requirements)
- B. Online Approval
- C. Waiver (found on the last page of the product ordering guide)
- D. Application form (found on the last page of the product ordering guide)

This application approval is required by our ADB suppliers who use this information to fully understand the trailer application as well as the brake balancing characteristics between the tractor and trailer.

✓ NOTE: The application approval is not required for the Hendrickson MAXX22T system. The MAXX22T is approved for use in on-highway applications using the approved brake ratings.

SUSPENSION AND AXLE AVAILABILITY

The table below provides a summary of the suspension systems and axle models available with air disc brakes.

NOTE: Hendrickson MAXX22T[™], WABCO PAN22-1, Haldex ModulT (DBT22LT) ModulX (DB22) or WABCO PAN19 must be specified for all dolly applications. Bendix does not approve the use of the ADB22X in dolly trailer applications.

Ĥ

HENDRICKSON SUSPENSIONS AND AXLES AVAILABLE WITH ADB							
SUSPENSION / AXLE MODELS	AVAILABILITY						
INTRAAX®							
AANT 23K	Requires unique HCV						
AANLS 20K / AANL 23K	Requires rear mounted shocks and unique HCV						
AAT 23K, 25K, 30K	ADB OK without SURELOK® — requires unique HCV						
AAL 23K, 25K, 30K	Requires rear mounted shocks						
AAEDL 30K* / AAEDT 30K*	Requires rear mounted shocks						
INTRAAX®-SP							
AAZNT 23K, 46K	Requires unique HCV						
AAZNT 69K	ADB OK						
AAZL 23K, 46K	Not available						
ULTRAA-K [®]							
ULTRAA-K® UTKNT 40K**	ADB OK						
VANTRAAX®							
HKANT 23K, 40K, 46K**	Requires unique HCV						
НКАПТ 69К23**	ADB OK						
HKAT 50K**	ADB OK without SURELOK — requires unique HCV						
HKAT 69K25, HKARL**	ADB OK without SURELOK						
HKANL, HKAL**	Not available						
CONNEX™-ST							
CXSL 25K	Not available						
HT [™] SERIES							
HT250YB	Call for application approval						
HT250T	Brake chambers in forward position only						
HT230T, HT300T	ADB OK						
HT250U, HT250UB	Call for application approval						
HT190U, HT250US, HT300US	Not available						
HT250Y, HT250YS, HT300YB	Not available						
TRLAXLE®							
TRLAXLE — ½", 5/8", 5/8" HD wall	ADB available on limited tracks						
TRLAXLE — ¾" wall	Not available						
TIREMAAX CP, TIREMAAX PRO	ADB OK						
* Not available with	* Not available with Hendrickson MAXX22T.						
** Not available v	vith WABCO PAN19.						

SUSPENSION AND AXLE SPECIFICATION REQUIREMENTS

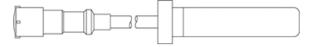
The chart below outlines the axle tracks available for suspension and axle systems equipped with ADBs.

MODELS	AXLE TRACK
VANTRAAX®	71.5", 77.5" and 83.5"
INTRAAX®	71.5", 73", 75.5", 76.5", 77.5",
TRLAXLE®	83.5" and 85"
ULTRAA-K®	77.5"


ADDITIONAL COMPONENT REQUIREMENTS

Hendrickson requires all ADB equipped suspensions and axles to be fitted with dust shields and ABS sensors. Whereas ABS sensors for drum brakes are "right angle" 90-degree shaped, sensors for ADB are "straight" shaped. Depending on caliper brand, ABS sensing may be done by hub-mounted tone rings or rotor-mounted tone rings.

"Straight" ABS Sensor for ADB



90-Degree ADB Sensor for Drum Brakes



HEIGHT CONTROL VALVE REQUIREMENTS

Some ADB-equipped suspensions require a unique height control valve (HCV) mounting kit. These HCV kits are unique because of the lower mount connection. On drum brakes, the HCV usually mounts to the brake chamber bracket. With ADB, there is no brake chamber bracket, so the HCV mounts to the axle using a band clamp arrangement. Suspension models that require a unique kit are referenced in the chart below.

INTRAAX®
AANT 23K
AAT 23K/25K/30K
AANL 23K
AANLS 20K
VANTRAAX®
HKANT 23K/40K/46K
HKAT 50K
INTRAAX [®] -SP
AAZNT 23K/46K
Refer to Hendrickson literature number
L1024 - Height Control Valves or
L1182 - Controls Parts Catalog on the
Hendrickson website for more information.

The following drawings show the difference between typical ADB suspension HCV mounting kits versus drum brake suspension HCV mounting kits.

HCV Mounting for ADB



Conventional HCV Mounting for Drum Brake



✓ NOTE: Additional restrictions may apply; please contact Hendrickson Customer Service for assistance.



APPLICATION GUIDE — HENDRICKSON AIR DISC BRAKES

TRLAXLE® NON-INTEGRATED AXLE BRAKE CALIPER POSITION

Brake caliper position is an important piece of information Hendrickson needs to fully configure an ADB-equipped non-integrated suspension or axle. Customers must select the brake caliper position as shown in the drawings below to ensure proper orientation of the brake chamber per the specification ordered by the end user.


A. For top-mount mechanical suspensions or top-mount air suspensions with brake chamber to the REAR of the axle.



B. For top-mount air suspensions with brake chamber to the FRONT of the axle.



C. For low-ride / underslung air suspensions with brake chamber to the FRONT of the axle.



These can also be found at the bottom of page 7 of L964 Hendrickson Trailer Axles Ordering Guide.

▲ CAUTION: For underslung mechanical suspensions, call Hendrickson and the suspension supplier.

✓ NOTE: For all caliper positions shown, the tire inflation holes are located on top dead center of axle when suspension is at ride height. Customer should verify brake chamber clearance at the entire suspension travel range. On Figure C, the shock cannot be mounted in front of the axle on underslung suspensions due to interface with the brake chamber.

WHEEL AND VALVE STEM

N WARNING: Great care must be taken in selecting combinations of wheel and valve stem products that are compatible with ADB. Improper wheels or valve stems can interfere with air disc brakes and cause rapid tire deflation, component damage, a loss of vehicle control, **PROPERTY DAMAGE OR SEVERE PERSONAL INJURY. Use only wheels** and valve stems that provide proper running clearance with air disc brakes equipped on the suspension. Each brake manufacturer has compiled a list of approved wheel and valve stem combinations that can be selected during the approval process. If a wheel and valve stem combination is not available, please contact the brake manufacturer for approval. You may also contact the vehicle or brake manufacturer to determine replacement wheels and valve stems approved for the application.

TRAILER BRAKE AIR LINE ROUTING

▲ WARNING: Great care must be taken when installing brake chamber air lines. Brake air lines must be installed to ENSURE FREE MOVEMENT of the caliper over its entire stroke. Attach brake hose to the brake chamber according to chamber manufacturer's specifications.

AIR DISC BRAKE WHEEL-END SYSTEM OPTIONS

Hendrickson offers ADB packages in combination with several wheel-end systems:

- Standard service wheel-end
- HXL Hendrickson Extended-Life wheel-end
- Conmet PreSet wheel-end

The specific options for each are shown in the Hendrickson ADB Options Matrix, listed below.

HXL7[®] Hendrickson Extended-Life 7-Year System™

is an industry exclusive system that combines Hendrickson's engineering and manufacturing expertise with high-performance wheel-end components to create a system that delivers reliability and performance mile after mile.

HXL5[®] Hendrickson Extended-Life 5-Year System[™] and HXL3[®] Hendrickson Extended-Life 3-Year System[™] are wheel-end packages, like HXL7, that offer the convenience of a single supplier for support and peace of mind from the most trusted name in the trailer industry.

Conmet PreSet ADB Wheel-End Systems

Hendrickson offers the Conmet PreSet wheel-end system with two options:

- 1. PreSet Aluminum Hub
- 2. PreSet Ductile Iron Hub

The Aluminum PreSet hub is available on both WABCO PAN22-1 ADB, Haldex Modul T (DBT22LT) and Knorr / Bendix ADB22X-LT ADB packages. The ductile iron PreSet hub is only available on the Knorr / Bendix ADB22X-LT package on an HP spindle.

For USA and Canada on-highway applications, the Conmet PreSet ADB wheel-end systems carry a limited five-year parts and one-year labor warranty on the hub, seal and bearings, excluding all normal wear. For areas outside the USA and Canada, Conmet PreSet ADB wheel-end systems carry a limited one-year parts and labor warranty on the hub, seal and bearings, excluding all normal wear. You may contact Conmet directly for ADB wheel-end warranty administration.

		HENDRICKS	SON ADB C	PTIONS M	ATRIX				
ADB OFFERING	Hendrickson MAXX22T [™] , Wabco PAN22-1, Knorr-Bendix ADB22X-LT, Haldex ModulX, Haldex ModulT or WABCO PAN19**				ADB22X-LT		ADB22X-LT, PAN22-1 or Haldex ModulT		
Wheel-End Package	Standard 1 Year*	HXL3®	HXL5®	HXL7®	Conmet PreSet				
On-Highway	1 Year	3 Year	5 Year	7 Year		5 Year Limite	d		
Off-Road	1 Year	1 Year	3 Year	3 Year		5 Yeur Linnie	u		
Rotor Type		U-Shape (U-Shape Cast Iron			U-Shape Cast Iron Splined Flat Cast Iron			
Hub Material	Duc	tile Iron or Du	ra-Light Hub®	D ***	Ductile Iron	AL Splined	AL		
Spindle Type		HN or HP		HP	HP	HN or HP	HN or HP		
Lube Type	SAE 80/90 Synthetic SAE 80/90 75W/90 or Semi-Fluid Grease Synthetic 75W/90 or Semi-Fluid Grease						ni-Fluid Grease		
Spindle Nut	3 Piece Nut	PRECISION	240 [®] or PREC	CISION320®		3 Piece Nut			
Options			TIREM	AAX® CP or TIF	Remaax pro				
* Hendri	ckson offers a m	inimum one-ye	ar, standard s	ervice wheel-er	nd system on all A	DB packages.			
** WABCO PAN19 is not available with HXL7® wheel-end package.									
*** Dura-Light Hub is only available with MAXX22T.									
NOTE: All long-life packag the warranty period and v of the service. If service is	vould require rer	noval of the hu ndrickson's spe	b cap (i.e. rota	or replacement) endrickson will (), Hendrickson mi	ust be notified p	prior to initiation		

AIR DISC BRAKE WARRANTY

Hendrickson MAXX22T[™] air disc brake packages installed by Hendrickson will carry a limited five-year parts and one-year labor warranty, excluding all normal wear. Other air disc brake packages installed by Hendrickson will carry a limited one-year parts and labor warranty, excluding all normal wear.

The wheel-end warranties for ADB cover the hub seal, bearings and hubcaps.

For complete information on Hendrickson warranty policies, refer to literature number, *L583 – Hendrickson Comprehensive Warranty Statement* available online at www.hendrickson-intl.com.

✓ NOTE: Warranty coverage from our air disc brake suppliers is subject to change without notice. Always contact the air disc brake supplier for the most current warranty information and specific details regarding coverage of air disc brake parts.

AIR DISC BRAKE PACKAGE WEIGHTS COMPARED TO DRUM BRAKES

ADB package weights have closed the gap on drum brake package weights. The following tables show how several Hendrickson ADB packages compare to $16.5" \times 7"$ and $16.5" \times 8-5/8"$ drum brake packages. The results are listed as the difference in weight (lbs./axle).

As shown with an AANT integrated suspension system, several ADB packages are lighter than drum brakes. The lightest ADB package using Dura-Light hubs/cast rotors is nearly identical (2 lbs/axle) to the lightest 16.5" × 7" drum brake with Dura-Light hubs and Stemco CentriFuse brake drums. This analysis assumes 10-stud, 11.25" BC hubs using long studs for aluminum wheels.

CLOSING

ADB is an evolving technology for the NAFTA market and changes are occurring rapidly. As new developments arise, Hendrickson will continue to provide updated information.

For questions regarding air disc brake packages at Hendrickson, please notify your trailer account manager or call 1-866-RIDE-AIR (866-743-3247) and ask to speak with a customer or technical service representative.

INTRAAX® AIR DISC BRAKES vs. DRUM BRAKE WEIGHT COMPARISONS – AANT								
	Hendrickson MAXX22T [™]		Wabco PAN 22-1		Bendix ADB22X-LT			Haldex ModulT
Option	Standard	Lightweight	Standard	Lightweight	Standard	Ligh	tweight	Standard
Rotor Style	U-Shape	U-Shape	U-Shape	Flat	U-Shape	Flat	Splined	U-Shape
Hub Material	DI	Dura-Light	DI	AL	DI		AL	DI
Hub Brand	Hendrickson	Walther	Hendrickson	Conmet PreSet	onmet PreSet Conmet Conmet PreSet			Hendrickson
Seal	Fe	deral Mogul Gol	d Seal	Conmet Seal	FM Seal	Conr	net Seal	FM Seal
Bearings	Standard Bearings			Conmet Bearings	Standard Bearings	Conmet Bearings		Standard Bearings
			Weight Co	mparison*				
16.5" × 7" Ductile Iron	(50)	(70)	8	(35)	(27)	(64)	(80)	(11)
16.5" × 7" Dura-Light	18	(2)	76	33	41	4	(12)	57
16.5" × 7" Aluminum	14	(6)	72	29	37	1	(16)	53
16.5" × 8 ⁵ / ₈ " Ductile Iron	(84)	(104)	(22)	(64)	(58)	(95)	(111)	(42)
16.5"×8%" Light wt	(22)	(42)	36	(7)	0	(36)	(52)	16
(BOLD) indicates the ADB package is lighter than the drum brake.								
* Actual weights may vary depending on suspension selection specification.								

NOTE: Due to configurations that are required to package air disc brakes on AANL suspensions, such as rear mounted shocks, the weight savings for AANL air disc brakes are not as significant as on other suspension types. Estimated weight differences for AANL drum and disc suspensions are show in the table on page 10.

APPLICATION GUIDE — HENDRICKSON AIR DISC BRAKES

INTRAAX® AIR DISC BRAKES vs. DRUM BRAKE WEIGHT COMPARISONS - AANL											
	Hendrickson MAXX22T [™]		Wabco PAN 22-1		Bendix ADB22X-LT™			Haldex ModulT			
Option	Standard	Lightweight	Standard	Lightweight	Standard	Light	tweight	Standard			
Rotor Style	U-Shape	U-Shape	U-Shape	Flat	U-Shape	Flat	Splined	U-Shape			
Hub Material	DI	Dura-Light	DI	AL	DI		AL	DI			
Hub Brand	Hendrickson	Walther	Hendrickson	Conmet PreSet	Conmet	Conmet PreSet		Hendrickson			
Seal	Fee	deral Mogul Gold	Seal	Conmet Seal	FM Seal	Conmet Seal FM Seal			Conmet Seal		FM Seal
Bearings	Standard Bearings			Conmet Bearings	Standard Bearings	Conmet Bearings		Standard Bearings			
			Weight Cor	nparison*							
16.5" × 7" Ductile Iron	(5)	(23)	53	10	19	(17)	(33)	34			
16.5" × 7" Dura-Light	63	45	121	78	87	50	34	102			
16.5" × 7" Aluminum	59	41	117	74	83	46	30	98			
$16.5" \times 8\%"$ Ductile Iron	(34)	(53)	23	(20)	(11)	(48)	(64)	4			
16.5" × 8⅓" Light wt	23	5	81	38	47	10	(6)	62			
(BOLD) indicates the ADB package is lighter than the drum brake.											
* Actual weights may vary depending on suspension selection specification.											

H



NOTES:			

Actual product performance may vary depending upon vehicle configuration, operation, service and other factors.

All applications must comply with applicable Hendrickson specifications and must be approved by the respective vehicle manufacturer with the vehicle in its original, as-built configuration. Contact Hendrickson for additional details regarding specifications, applications, capacities, and operation, service and maintenance instructions.

Call Hendrickson at 330.489.0045 or 866.RIDEAIR (743.3247) for additional information.



 TRAILER COMMERCIAL VEHICLE SYSTEMS

 2070 Industrial Place SE

 Canton, OH 44707-2641 USA

 866.RIDEAIR (743.3247)

 330.489.0045 • Fax 800.696.4416

 Hendrickson Canada

 250 Chrysler Drive, Unit #3

 Brampton, ON Canada L65 6B6

 800.668.5360

 905.789.1030 • Fax 905.789.1033

Hendrickson Mexicana

Circuito El Marqués Sur #29 Parque Industrial El Marqués Pob. El Colorado, Municipio El Marqués, Querétaro, México C.P. 76246 +52 (442) 296.3600 • Fax +52 (442) 296.3601

www.hendrickson-intl.com

L1225 Rev H 06-19

© 2014 - 2019 Hendrickson USA, L.L.C. All Rights Reserved. All trademarks shown are owned by Hendrickson USA, L.L.C., or one of its affiliates, in one or more countries. Information contained in this literature was accurate at the time of publication. Product changes may have been made after the copyright date that are not reflected.