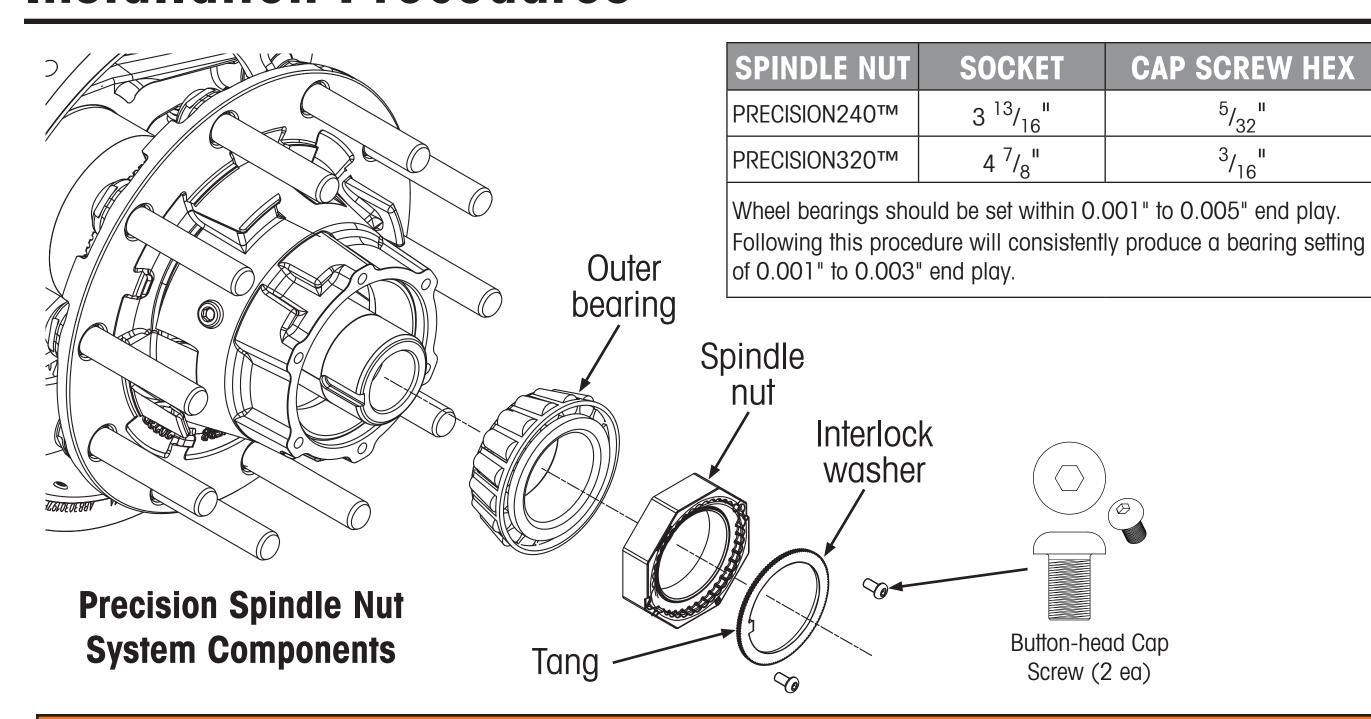
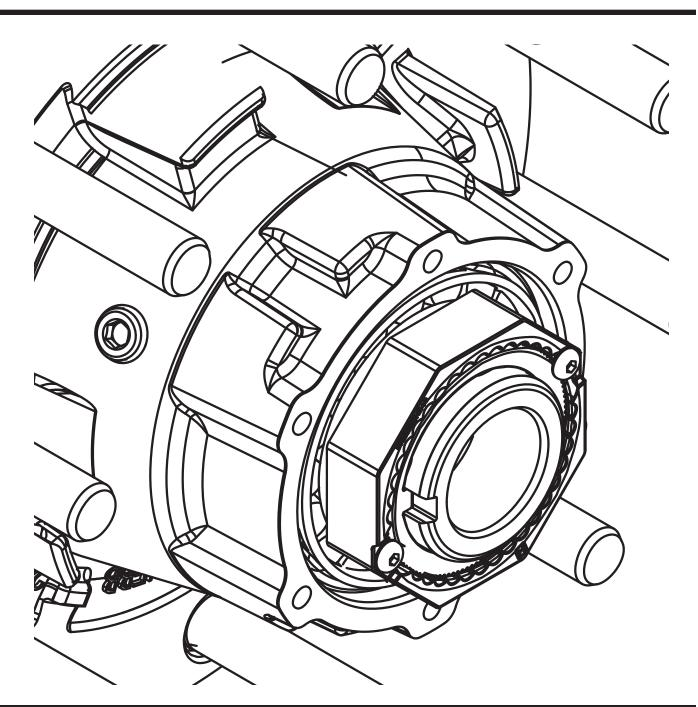
## HIENDRICKSON

## PRECISION240<sup>TM</sup>, PRECISION320<sup>TM</sup> NUT SYSTEM Installation Procedures

T71005


March 2016 Revision C



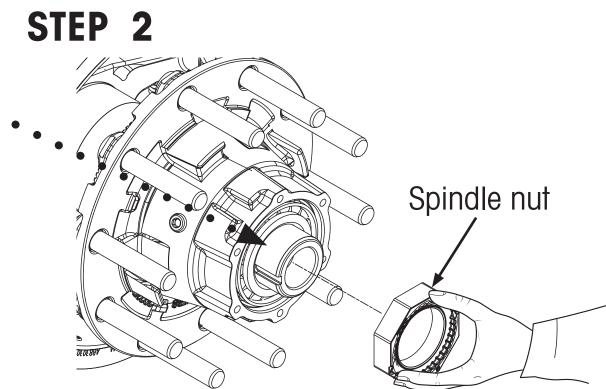


### **WARNING**

FAILURE TO FOLLOW THESE INSTRUCTIONS COULD CAUSE WHEEL TO COME OFF AND CAUSE BODILY INJURY. OVER-TIGHTENING NUT
COULD CAUSE BEARINGS TO RUN HOT AND BE DAMAGED.

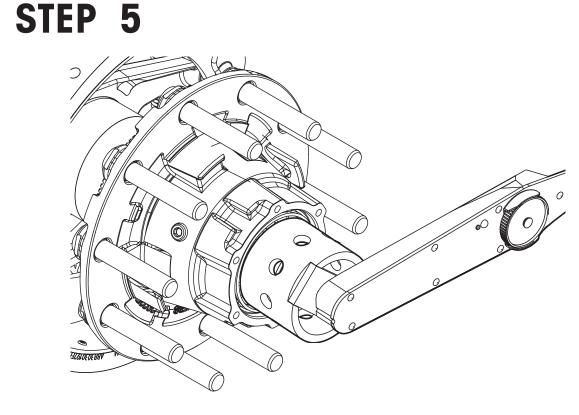


Inspect spindle to ensure threads are clean and free of damage and distortion. Ensure bearings are lubricated prior to installation.



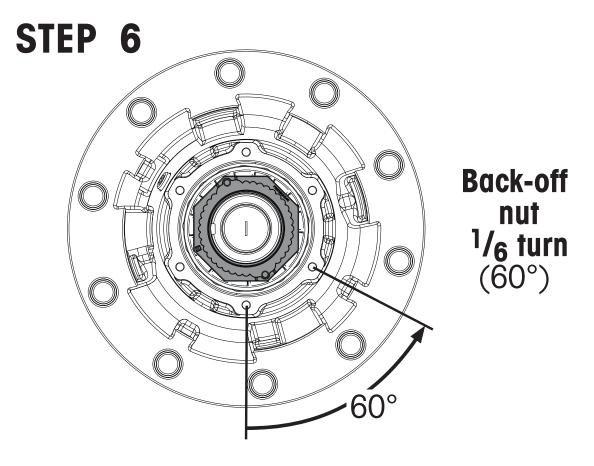
Torque to 200 ft. lbs. (271 Nm) while rotating hub 3 full turns

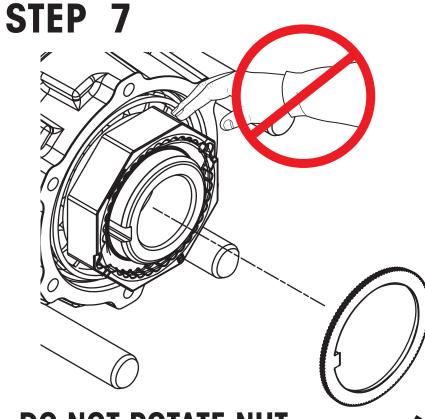
# STEP 4 4A: Back-off nut 1 full turn 4B: Rotate hub 1 full turn



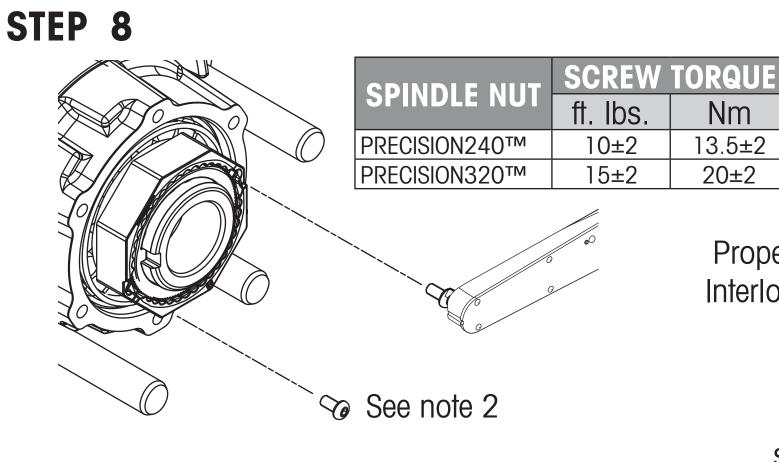
Torque to 50 ft. lbs. (68 Nm), then rotate hub 3 full turns. Repeat torque and rotations three more times. See note 1.

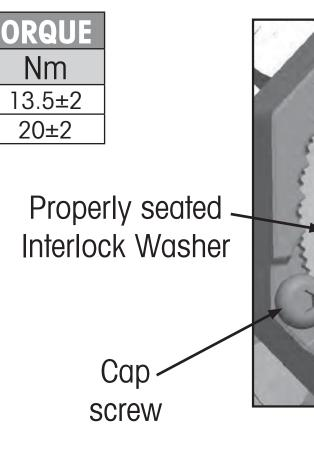
STEP 3

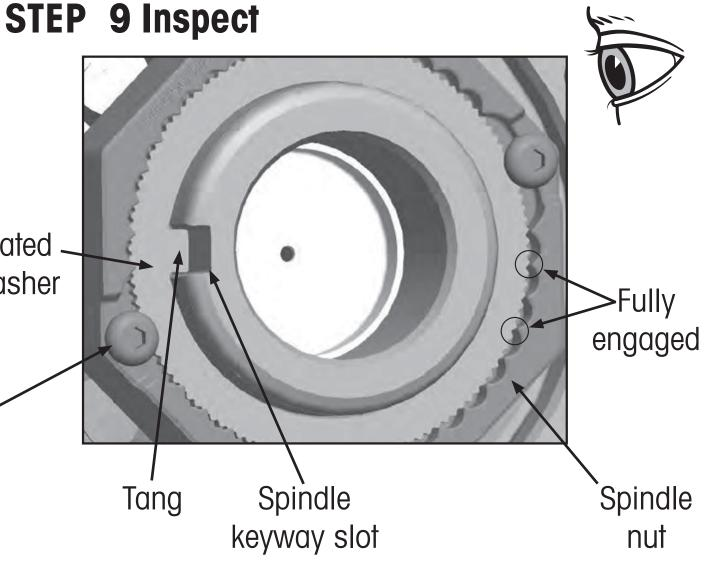




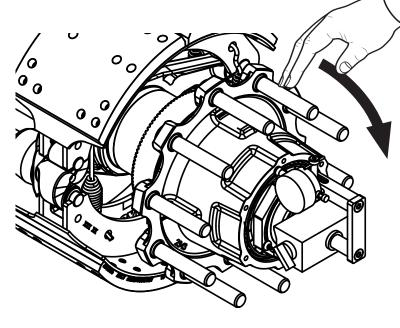
DO NOT ROTATE NUT
If washer and nut
teeth do not align, flip
interlock washer over,
then install.











**Rotate** hub at least five revolutions. Use a dial indicator to **verify** end play is within 0.001" to 0.005".

Adjust nut as necessary to achieve acceptable end play.

If required, refer to applicable wheel-end maintenance procedures.

#### NOTES:

- 1. These steps must be performed four times to ensure bearings are fully seated.
- 2. If reusing existing screws, apply a small amount of Loctite® Threadlocker Blue to screw threads.

Hendrickson Canada 250 Chrysler Drive, Unit #3 Brampton, ON Canada L6S 6B6 905.789.1030 Fax 905.789.1033

T71005 Rev C 03-16 ECN 25127

 Trailer Commercial Vehicle Systems
 866.RIDEAIR (743.3247)

 2070 Industrial Place SE
 330.489.0045

 Canton, OH 44707-2641 USA
 Fax 800.696.4416

© 2016 Hendrickson USA, L.L.C. All Rights Reserved

Circuito El Marqués Sur #29
Parque Industrial El Marqués
Pob. El Colorado, Municipio El Marqués,
Querétaro, México C.P. 76246
+52 (442) 296.3600

Fax: +52 (442) 296.3601

Questions?

Call Hendrickson Trailer Technical Services Department
In United States and Canada at 866-RIDEAIR (743-3247) or e-mail HTTS@Hendrickson-intl.com

The World Rides On Us®